Introduction to 25Live for Requestors

What is 25Live?

25Live is FCC's new web-based scheduling interface. The software provides an online availability calendar, scheduling system, and data repository for events held at the College. 25Live enables authorized members of the FCC community to view space availability and to request the use of the College's space 25 hours a day, seven days a week, from any computer with internet access.

Who can access 25Live?

Any staff or faculty with an active FCC user ID and password can log into 25Live to check availability of space and request a reservation.

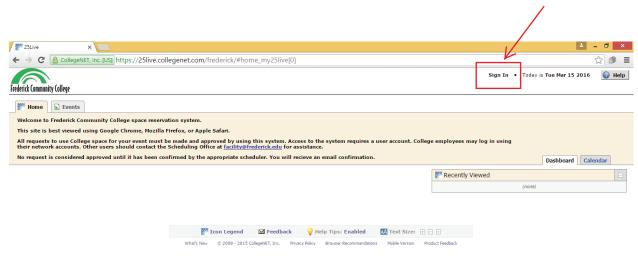
What are the recommended browsers?

- Google Chrome
- Mozilla Firefox
- Apple Safari

25Live supports the latest version for each of these browsers as well as two major versions back, except for Internet Explorer. Minor display variations may occur between browsers.

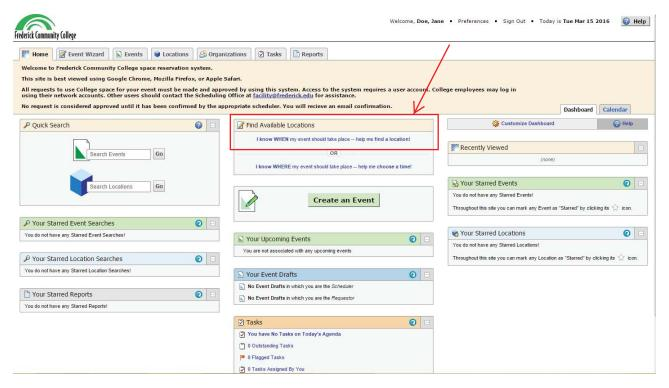
Logging In

Open the 25Live URL: https://25live.collegenet.com/frederick from one of the recommended browsers. Click on the "Sign In" link at the top right or bottom left of the page. Please note that you may have to enable pop-ups for this website. You will enter your FCC user ID and password to log in. If you have any issues logging in, contact Facilities Planning at facility@frederick.edu.

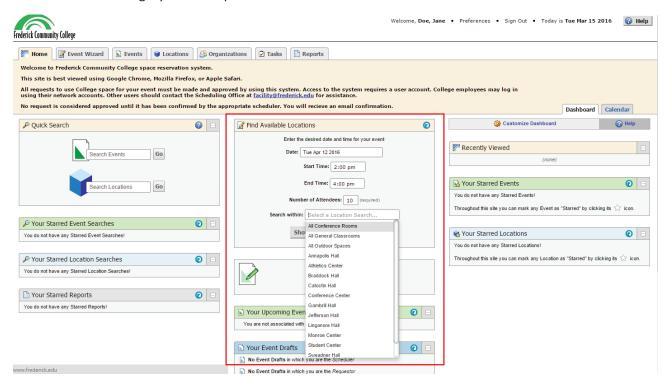


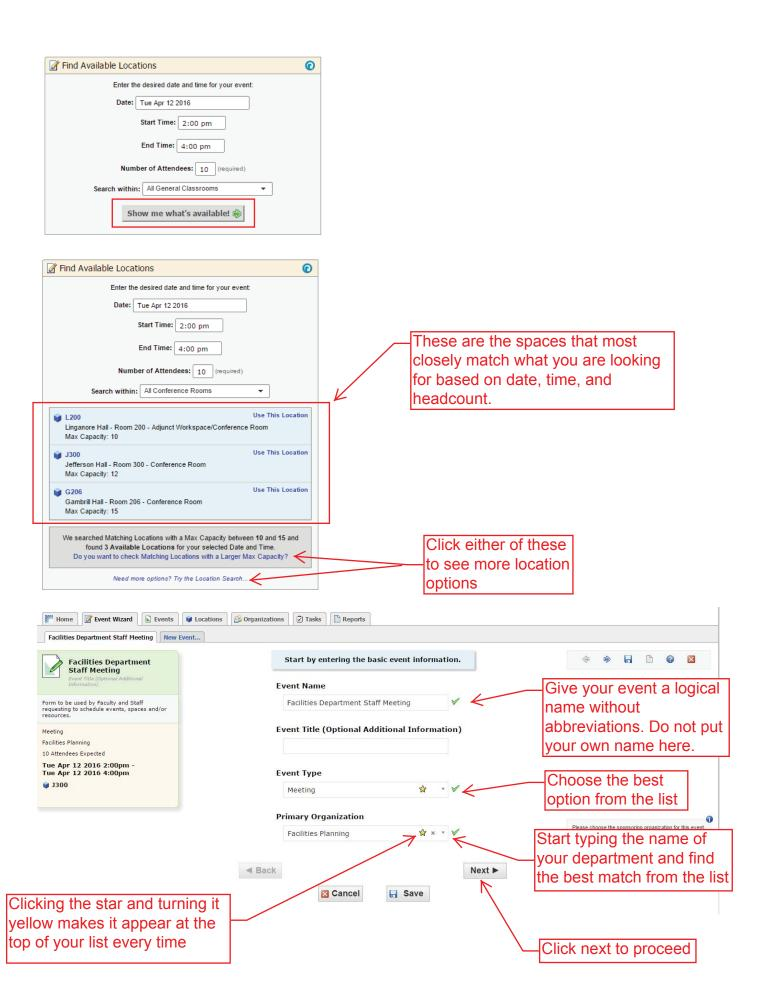
Requesting a Space

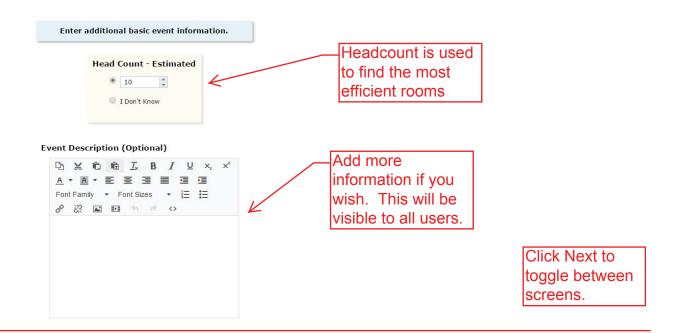
After logging on, you will be taken to the homepage. One way to find an available room is to use the "Find Available Locations" section.

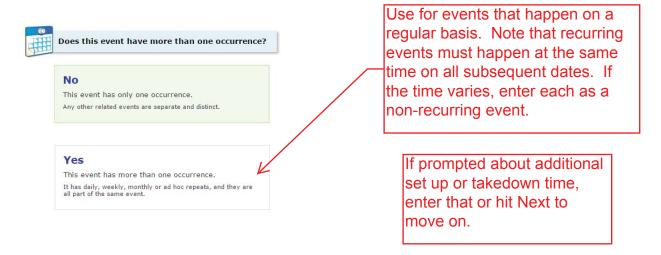


Enter the date and time of your event. The headcount is required to find a room of an appropriate size. Choose a search category from the pull-down list and click "Show Me What's Available."



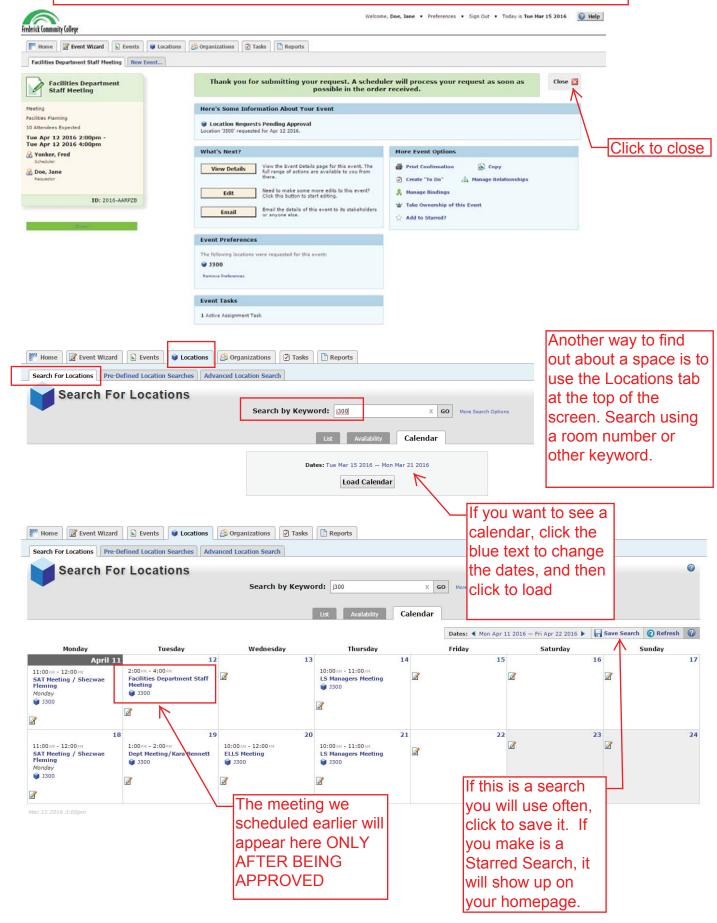


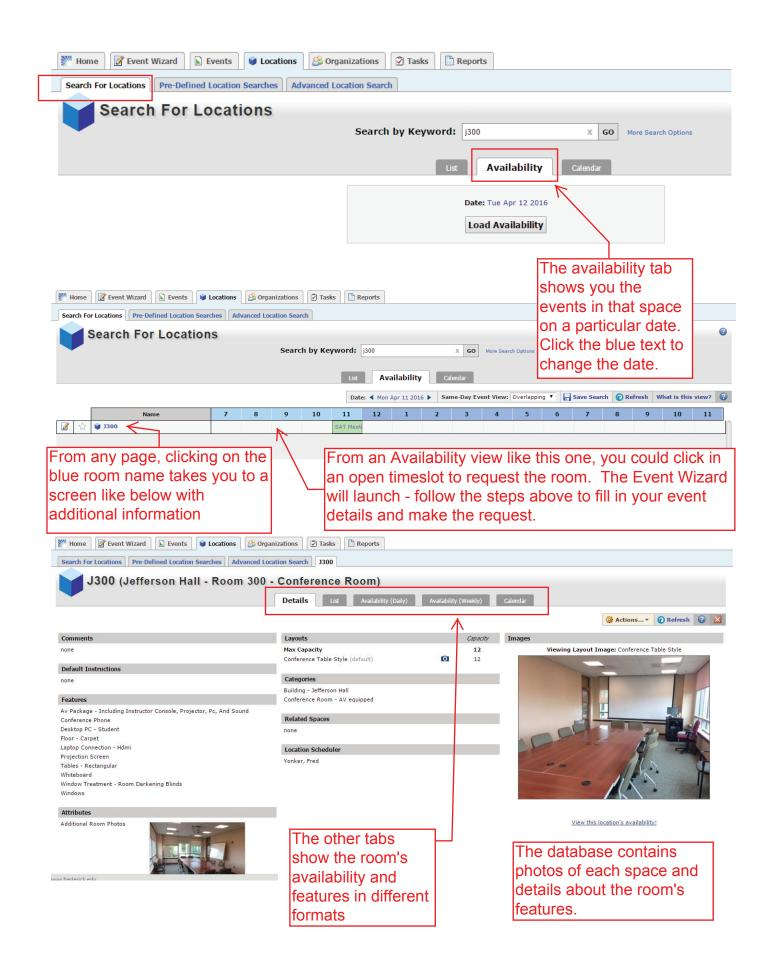


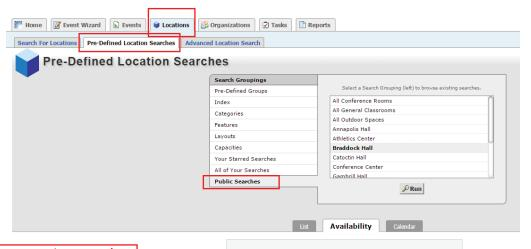




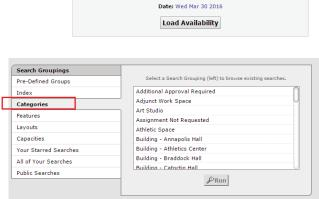
Your request is then sent to Facilities Planning for review & approval. You will receive an email confirmation and should check the 25Live calendar to make sure your event shows up. If you need additional room setup (such as furniture or moving partitions), send a Plant Work Order to arrange this directly.



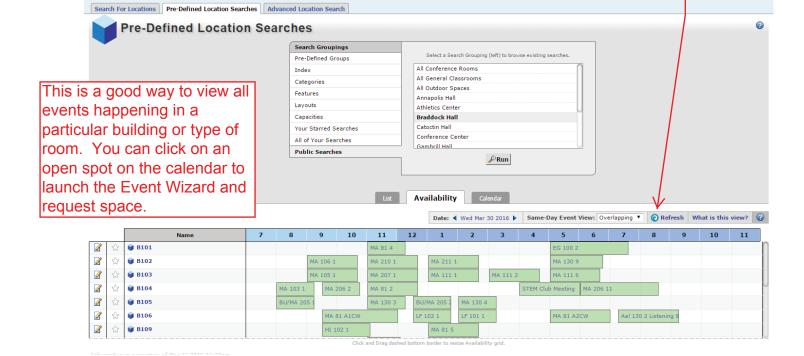




Another way to search for a space is to use the Pre-Defined Location Searches tab. Clicking on any of the search groupings will bring up a list of rooms meeting that criteria, such as All General Classrooms or all rooms in a certain building.



25Live does not automatically refresh itself when you toggle between different tabs. You need to use the refresh button. If you don't see something you recently added, try refreshing.



To find your events from the home page, look for the "Your Upcoming Events" box.

